

Key Features

Input Power, CW

Storage Temperature

DC Voltage

- Wide band, DC ~ 13.0 GHz
- 1.20:1 VSWR
- 20 W CW power handling

Absolute Maximum Ratings

- Precision machined housing
- · RoHS compliant

Applications

- Up to 13 GHz Band
- Satellite communications
- Broadcast

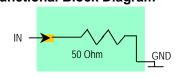
43 dBm 32 V

-40°C to +85°C

- RF bench test
- Mobile base station applications

Note: Heat sink is required for high power applications!!!

Functional Block Diagram







Ordering Information

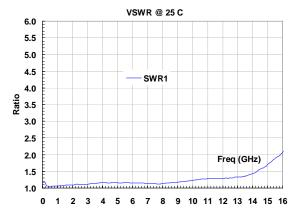
or dorning innormation				
Model	Frequency			
WLD0060Ax	DC to 6.0 GHz			
WLD000130Ax	DC to 13.0 GHz			

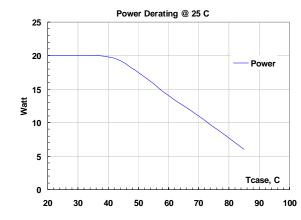
Х	1	2
SMA	Female	Male

Specifications (Tested at +25°C)

opecinications (residual +25 c)							
Item	Symbol	Test Constraints	Min	Тур	Max	Unit	
Frequency Range	BW	50 Ohm Impedance	DC		13.0	GHz	
VSWR	SWRi	DC – 13 GHz		1.20:1	1.5:1	Ratio	
Maximum Power Handling	P _{MAX}	DC – 13 GHz, CW			43	dBm	
Maximum DC Voltage	V_{DCMAX}				32	V	
Thermal Resistance	R _{th,c}	Channel to case		6.0	7.0	°C/W	
Operating Temp	T _o		-40		+85	°C	

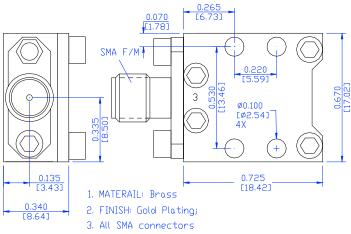
Typical Performance





Package Outline Drawing

Units: INCH [mm]



are field replaceable.